
TIAA Self-Directed Brokerage overview and account setup

Your guide to the standard brokerage program









Before you begin

Opening an account

Access your account

Buy and sell

Automatic investments

Research & performance

View history

FAQs

Fees

For investors with specialized investing needs, more choice can mean more opportunity to direct retirement investments across markets and asset classes outside of your plan's core lineup.

The TIAA Self-Directed Brokerage Account is an optional feature made available by the University of South Alabama retirement programs in the University of South HCA retirement plans. With this account, you can direct your retirement plan contributions among a variety of investment choices beyond the ones offered through your current plan.

A wide range of investment choices


With your brokerage account, you can independently research and select from thousands of mutual funds, including from some well-known fund families stocks, and bonds.

Flexibility and simplicity

With TIAA Brokerage, there are multiple ways you can get information on your account and place orders to buy, sell or transfer investments.

- Do it all yourself by logging in to your account at TIAA.org/usahca.
- Contact a TIAA financial consultant by calling 800-842-2252. They can place orders or answer any brokerage questions.

Details and step-by-step instructions to open an account are on the following pages.



Before you begin

Opening an account

Access your account

Buy and sell

Automatic investments

Research & performance

View history

FAQs

Fees

Before you begin

There are certain requirements and important considerations if you open a TIAA Brokerage account.

- You'll need both a legitimate U.S. residential address and legitimate U.S. mailing address. (P.O. boxes are not acceptable as a residential address but may be used for mailing if a residential address exists.)
- You'll need an established retirement account in the plan for each brokerage account you want to open.
 - There's an initial minimum transfer of \$5,000 from your retirement account to establish the brokerage account. In addition, \$1,000 is the minimum dollar amount required for subsequent transfers to self-directed brokerage.
 - This account is self-directed. The investments in the brokerage account are not monitored by USA HCA.
 - There's no minimum balance requirement, annual fee or maintenance fees; however, some mutual funds do have investment minimums.*
 - Transaction fees may apply. See the Fees section or review your Customer Account Agreement for complete details.
 - Returns for mutual funds and other securities are not guaranteed, and you assume all the risks associated with investing in them.

^{*}These minimum fees and expenses, including those which apply to a continued investment in a fund, are described in the fund's current prospectus.



Before you begin

Opening an account

Access your account

Buy and sell

Automatic investments

Research & performance

View history

FAQs

Fees

Opening your brokerage account

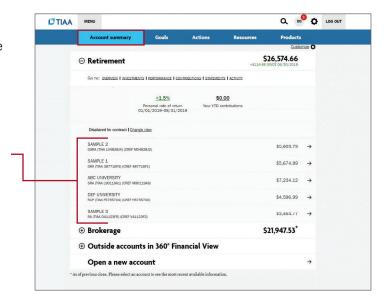
Please review the requirements and the considerations from the prior page before you begin.

Step 1:

Log in to your online retirement plan at TIAA.org/usahca.

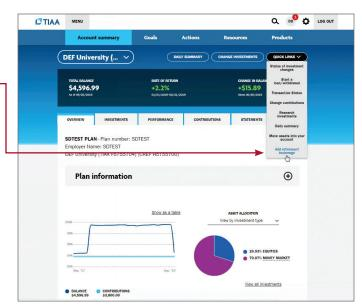
Step 2:

On the home page, make sure you are on the Account summary tab. Select the retirement account to which you want to add brokerage and click on the arrow.



Step 3:

From the *Quick Links* at the top of the page, select *Add retirement brokerage*.



Before you begin

Opening an account

Access your account

Buy and sell

Automatic investments

Research & performance

View history

FAQs

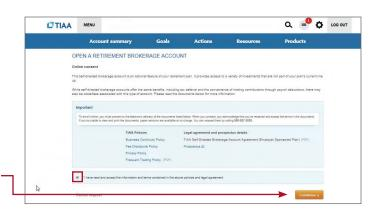
Fees

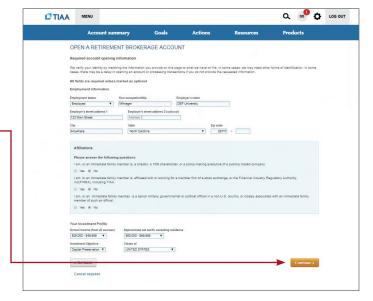
Step 4:

At this point, you'll have to sign a consent for electronic delivery of your important documents. To do so, check I have read and accept these terms and conditions, then select Continue.

Step 5:

Next, enter your employment data, affiliations and investment profile. When all the data is entered and verified, select *Continue*.





Before you begin

Opening an account

Access your account

Buy and sell

Automatic investments

Research & performance

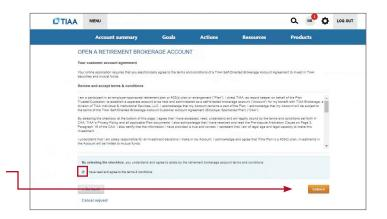
View history

FAQs

Fees

Step 6:

Next, you need to review the Brokerage Account Agreement. Once you have completed your review, check I have read and accept these terms and conditions, then select Submit.



Congratulations, you're finished with the account opening process. You'll see a message that your brokerage account application has been received and is being processed. This typically takes two business days. Once completed, you'll be able to begin trading within your brokerage account.

How to access your brokerage account

Before you begin

Opening an account

Access your account

Buy and sell

Automatic investments

Research & performance

View history

FAQs

Fees

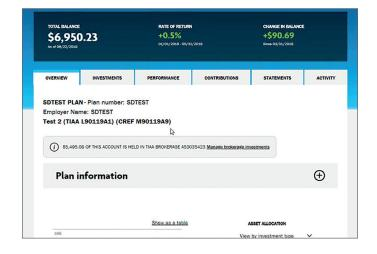
Step 1:

Go to TIAA.org/usahca and select *Log In*. Enter your user ID and password.



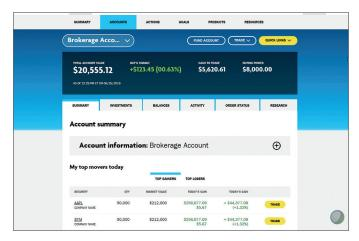
Step 2:

This brings you to the secure home page. You can locate your brokerage accounts by selecting *Manage Brokerage Investments*.



Step 3:

You will now see the account summary page for your brokerage.



Before you begin

Opening an account

Access your account

Buy and sell

Automatic investments

Research & performance

View history

FAQs

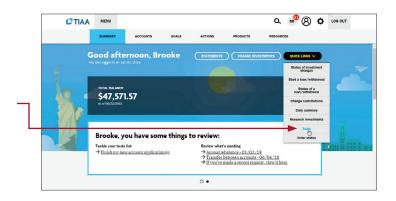
Fees

How to buy and sell in your brokerage account

Trading equities mutual funds

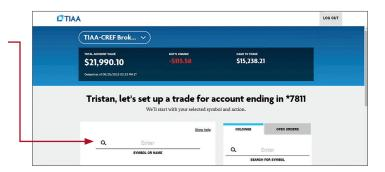
Step 1:

Once you have logged in at TIAA.org/usahca, select quick links and then select *Trade*. (Note: If applicable, select the account you wish to trade in.)



Step 2:

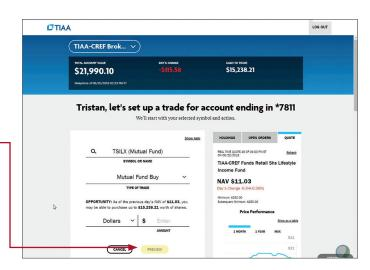
Enter the ticker symbol or name here and follow the online screen instructions to complete the transaction.



Step 3:

This example shown is for a mutual fund trade.

When all the required information is completed, select *Preview*.



Before you begin

Opening an account

Access your account

Buy and sell

Automatic investments

Research & performance

View history

FAQs

Fees

Step 5:

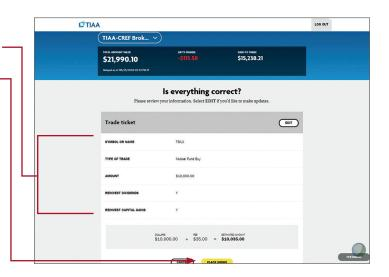
Step 4:

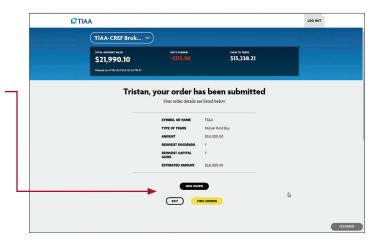
Place Order.

Confirm the information

is correct and select

Your trade will be confirmed. From here, you can exit the screen, view the order status or place another order.





Before you begin

Opening an account

Access your account

Buy and sell

Automatic investments

Research & performance

View history

FAQs

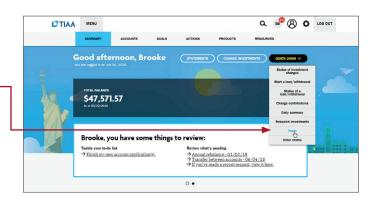
Fees

Mutual fund automatic investment/ allocation plans

Once you own a brokerage mutual fund, you have the ability to add shares automatically to your account on an ongoing basis.

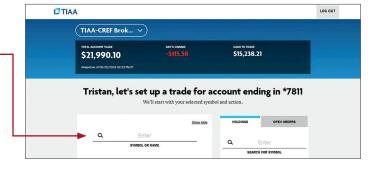
Step 1:

Once you have logged in at TIAA.org/usahca, find quick links and select Trade.





Enter the ticker symbol or name here.



Before you begin

Opening an account

Access your account

Buy and sell

Automatic investments

Research & performance

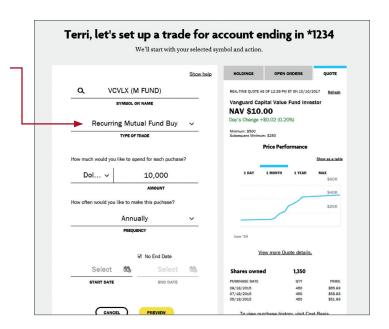
View history

FAQs

Fees

Step 3:

Select the Recurring Mutual Fund Orders tab. You'll then select either a recurring purchase or redemption.



Step 4: **©**TIAA About this guide Confirm the information \$15,238.21 \$21,990.10 is correct and select Before you begin Place Order. -Is everything correct? Opening an account Trade ticket **Access your account** Buy and sell **Automatic investments** 00LLARS FEE ESTINATED AMOUNT \$10,000.00 + \$35.00 = **\$10,035.00** Research & performance View history Step 5: **□**TIAA Your trade will be

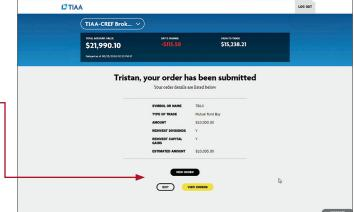
> confirmed. From here, you can exit the screen, view

the order status or place

another order. -

FAQs

Fees



Before you begin

Opening an account

Access your account

Buy and sell

Automatic investments

Research & performance

View history

FAQs

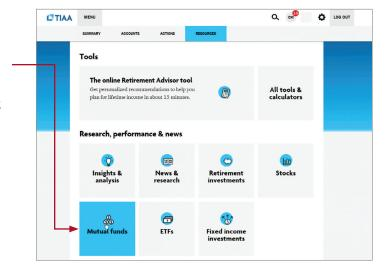
Fees

Research & performance

One key to building a strategic investing plan is to be educated on your investing options and the performance of each of those options.

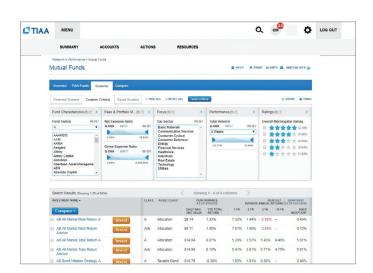
Through TIAA.org, you'll be able to educate yourself on funds, and stay up-to-date on current financial trends and financial news. Click on Resources and then select Mutual funds.

By selecting the *Mutual* funds option, you'll be able to see the various fund options that you can choose from to build your portfolio.



To research funds, you can click on the Screener tab. Here, you can set up criteria to find funds that support your strategy.

You also have the ability to select up to five funds, and then click Compare to see how your options match up, how share classes compare to one another and more—all designed to help you become better educated and a more informed manager of your financial future.



Before you begin

Opening an account

Access your account

Buy and sell

Automatic investments

Research & performance

View history

FAQs

Fees



View transaction history

Confirmations are sent for every trade. You can view your entire transaction history by logging in to your account at TIAA.org/usahca, or through your monthly brokerage and quarterly combined retirement account statements.

Note: Trades placed before the investment trade cut-off time, 4 p.m. (ET), will be executed that business day. Transfers between the brokerage account and another account or fund available through the retirement plan(s) are subject to brokerage settlement periods, and can take several business days to complete.

Before you begin

Opening an account

Access your account

Buy and sell

Automatic investments

Research & performance

View history

FAQs

Fees

Frequently asked questions

Q: How do I move money from my brokerage account to the other core menu investment options?

A: To transfer between the brokerage account and another investment option available through the core menu, you must call a TIAA financial consultant at 800-842-2252. Moving funds from the brokerage account to the core menu cannot be done online.

Q: How can I take a distribution or withdrawal?

- A: Distributions or withdrawals from your brokerage account aren't made directly. To receive distributions or withdrawals from your brokerage account:
 - 1. Transfer the amount you wish to withdraw from your brokerage account to the core menu.
 - 2. Call a financial consultant at 800-842-2252 to request a withdrawal.

Q: Are there any fees?

A: If you open a brokerage account, you will be charged a commission on all applicable transactions based upon the fees outlined in the Customer Account Agreement or dictated by the terms of the fund. Please see the Fees section after these FAQs for more detailed information.

Q: Will my brokerage account be monitored by anyone besides me?

A: No. Unlike the plan-sponsored retirement accounts, it is the responsibility of each individual to monitor and manage their own self-directed brokerage account. TIAA.org provides tools that allow individuals to compare investment options, review available share classes and other factors so that you can make informed decisions.

Q: Will I receive confirmations of my trades?

A: Yes. A confirmation for every trade is sent to you according to your preferences. You can always view your transaction history or trade confirmations in the secure portion of TIAA.org/usahca or on your monthly brokerage account statements.

Q: Are brokerage accounts available to foreign address participants?

A: No. TIAA Brokerage accounts are only available to enrolled plan participants with a permanent U.S. residential and mailing address.

Before you begin

Opening an account

Access your account

Buy and sell

Automatic investments

Research & performance

View history

FAQs

Fees

Transaction fees

Transaction fees are charged in accordance with the TIAA Commission and Fee Schedule shown below.

TIAA Self Directed Brokerage Account Customer Account Agreement

	ı					
Commission and fee schedule effective March 21, 2022						
Not all fees apply or are pertinent to all employer-sponsored plans. See individual plan for investment option details.						
(All commissions and fees are per transaction, unless otherwise indicated.)						
	Online/Mobile TIAA.org/brokerage	Automated Telephone System (ATS) 800-842-2252	Client Service Assistance 800-842-2252			
Equities and exchange-traded for	unds					
Commissions and fees	No charge	\$35	\$55			
Equity and transaction-fee ETFs notes	Fees shown reflect stock prices greater than \$1 per share. Orders to buy shares priced under \$1, restricted shares, nonpermitted Cannabis Related Business (CRB) securities, foreign securities, privately held securities, shares without a market price or no bid/ask will not be accepted. Orders to sell shares priced under \$1 are handled via Client Service Assistance at the online commission rate given above, based on eligibility.					
No-transaction-fee (NTF) ETFs	 NTF-eligible ETFs will have a \$0.00 commission, regardless of order size or holding period. Any ETF shares purchased prior to January 26, 2018, and now identified as an NTF ETF, will still be charged a commission when the shares are sold, when placing the trade through the ATS or Client Service Assistance. 					
Financial transaction tax (FTT) ordinary and American Depositary Receipts (ADR)	All opening transactions in FTT-eligible companies from the following countries will be subject to the FTT tax rate: French FTT at a rate of 0.30% of the total transaction cost. Italian FTT at a rate between 0.10% and 0.20% of the total transaction cost. Spanish FTT at a rate of 0.20% of the total transaction cost.					
ADR agent servicing fee	Fee will generally range from \$0.01 to \$0.03 per share. Amounts will differ by ADR. Please refer to the ADR prospectus for specific fee and other information.					
Securities and Exchange Commission (SEC) Section 31 transaction fee	Varies per transaction—visit SEC.gov for the current rate.					
Fixed income						
	Bonds and CDs are available for purch	ase online; for assistance call 800-	927-3059.			
U.S. Treasury securities						
New issues (primary at auction)	\$50 per transaction					
Existing issues (secondary already trading)	\$1 per \$1,000 face amount (\$50 minimum)					
Other fixed income						
Municipal bonds, government agency bonds, unlisted (over-the-counter or OTC) corporate bonds, and mortgage-backed securities*	\$50 + \$2 per bond					
Certificates of deposit—New issues	Purchase minimums of \$5,000, no co	mmission (interest rate reflects issu	ing bank's fee)			

^{*}TIAA may execute certain fixed-income transactions for your Account on either an agency or principal basis. If we execute on an agency basis, the commissions listed above will apply. If we execute on a principal basis, we will sell a fixed-income product to you (or buy it from you), which we contemporaneously purchase from (or sell to) a dealer. If so, the net compensation earned by TIAA will include a markup. If we sell a fixed-income product to you, the markup is the difference between the sales price to you and the price we pay to purchase the product from a dealer. If we buy a fixed-income product from you, the markup is the difference between the sales price to the dealer and the price we pay to purchase the security from you.

About this guide Before you begin Opening an account **Access your account** Buy and sell **Automatic investments Research & performance View history**

FAQs Fees

TIAA Self Directed Brokerage Account Customer Account Agreement

Mutual funds				
No-transaction-fee (NTF) funds	 Minimum initial investment for NTF mutual funds: The greater of either the listed amount in the fund's prospectus or \$500. Purchases below the stated minimum will be charged the appropriate transaction fee. Additional investments of NTF funds: The greater of either the listed amount in the fund's prospectus or \$100. Transactions of NTF funds for amounts less than \$500 will be subject to the appropriate transaction fee. Systematic (automatic recurring or dollar-cost averaging) orders are excluded. Systematic (automatic recurring or dollar-cost averaging) orders, no fee; minimum transaction of \$100. Short-term redemption fee: \$50 minimum for shares held less than six months (waived for shares transferred from another brokerage firm or financial institution). Additional redemption fees may apply as set forth in each fund's prospectus. 			
Transaction-fee (TF) funds	 Transaction fee, regardless of order size: \$35 per trade. Minimum initial investment for mutual funds: The greater of either the listed amount in the fund's prospectus or \$500. Additional investments: The greater of either the listed amount in the fund's prospectus or \$100. Systematic (automatic recurring or dollar-cost averaging) orders, no fee; minimum transaction of \$100. 			
Options				
(All commissions and fees are per transaction,	unless otherwise indicated.)			
	Online/Mobile TIAA.org/brokerage	Automated Telephone System (ATS) 800-842-2252	Client Service Assistance 800-927-3059	
Options				
Commissions and fees	No charge	\$35 + \$2.00 per contract	\$55 + \$2.50 per contract	
Options exercise/assignment	\$25	\$25	\$25	
Account maintenance fees (All fees are per transaction, unless otherwise i	ndicated.)			
Alternate investment transaction/processing fee	\$50			
Custody/Safekeeping fee for Physical Securities	\$10 per account, per position, per month			
Direct Registration System (DRS) outgoing transfer fee	\$30 per security, per account			
Foreign securities	\$75 for each order (not applicable to American Depositary Receipts) + transaction fees and commission			
Foreign security receive and deliver fee	\$75			
Post-effective reorganizations—Voluntary	\$75			
Reorganizations—Voluntary	\$25			
Special product fee—Unregistered REITs	\$125 per position, charged at transfer and then annually			
Special product fee—Registered REITs	\$35 per position, charged at transfer and then annually			
Transfers—Accommodation*	\$80 per transfer			
Transfers—GNMA, restricted, legal*	\$140 per transfer			
Transfers—Outgoing account*	\$50 per transfer			
Transfers—Outgoing full account*	\$50 per transfer, no charge for partial transfers			
Transfers-Register, transfer and ship*	1 400 1 1 11	d-party charges, including a DTCC charge of	AE00	

For complete information about the brokerage account and program fees, read the TIAA Brokerage Account Customer Account Agreement or view TIAA Brokerage forms at TIAA.org/public/brokerage/custsvce/forms.html. Additional fees and expenses apply to a continued investment in the funds, and are described in the fund's current prospectus.





For questions about your brokerage account, please contact us at 800-842-2252.





This material is for informational or educational purposes only and does not constitute fiduciary investment advice under ERISA, a securities recommendation under all securities laws, or an insurance product recommendation under state insurance laws or regulations. This material does not take into account any specific objectives or circumstances of any particular investor, or suggest any specific course of action. Investment decisions should be made based on the investor's own objectives and circumstances.

You should consider the investment objectives, risks, charges, and expenses carefully before investing. Please call 877-518-9161 for a prospectus that contains this and other information. Please read the prospectus carefully before investing.

Investment, insurance, and annuity products are not FDIC insured, are not bank guaranteed, are not bank deposits, are not insured by any federal government agency, are not a condition to any banking service or activity, and may lose value.

TIAA Brokerage, a division of TIAA-CREF Individual & Institutional Services, LLC, Member FINRA/SIPC, distributes securities. Brokerage accounts are carried by Pershing, LLC, a subsidiary of The Bank of New York Mellon Corporation, Member FINRA, NYSE, SIPC.

TIAA Brokerage reserves the right to change its fee and commission schedule at its discretion, subject to notification in accordance with applicable laws and regulations.

Some securities may not be suitable for all investors.

TIAA-CREF Individual & Institutional Services, LLC, Member FINRA distributes securities products.

©2023 Teachers Insurance and Annuity Association of America-College Retirement Equities Fund, 730 Third Avenue, New York, NY 10017

BUILT TO PERFORM.

CREATED TO SERVE.